

Our Most Cost-Effective Range suitable for intensive applications

















## **KEY FEATURES**

- High moisture resistant panel with varying thicknesses.
- Panel edges matching to the panel color via AirForced System.
- Floating appearance
- Versatile meets the needs of all washroom cubicles
- Economically ideal for high traffic areas concealed panel fixings
- Privacy S.S. lock with red and white indicator, door stopper with rubber buffer.
- Flushed facade finish.



## STANDARD SPECIFICATION:

Door/Divider Panels (nominal): 18mm

Post thickness (nominal): 18mm

Height (nominal): 2000mm


Depth/Width: according to layout

Door Opening: 700mm

Bottom Clearance: 50 [+/-10mm]

## **JOINTLESS EDGEBAND:**

Panels with zero-glue-line edgeband - giving the impression of a single moulded surface rather than an edged board.

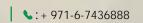


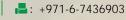
## HARDWARE OPTIONS

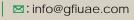
• P.O.Box 20923, AJMAN, UAE

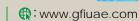












15014001



데잉빠



GIBCA FURNITURE INDUSTRY CO. LTD. (LLC)



